

Elmdene International Ltd

3 Keel Close, Interchange Park,

Portsmouth, Hampshire, PO3 5QD, UK

☎Tel: +44(0)23 9269 6638

■Fax: +44(0)23 9266 0483

Web: <u>www.elmdene.co.uk</u>

4 /6S range Surface Magnetic Contact

FEATURES

The 4S and 6S range of small plastic surface mounting contacts are for use in domestic and commercial/industrial installations. They feature a fully encapsulated ABS body in white or brown, potted cable tail and long life rhodium contacts.

COMPLIANCE

This product is designed to meet the requirements of EN50131-2-6:2008 **Grade 2** and Environmental **Class III**. Suitable for use in systems designed to comply with **PD6662:2017**.

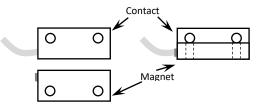
END OF LINE RESISTOR - COLOUR CODE (APPLIES TO 6S ONLY)

Where applicable (indicated by two letter colour code), the Contact has <u>one pair</u> of End of Line resistors, the values of which are identified by the colour of a sticker on the Contact body and the colour of the label on the bag in which the Contact was supplied. The product code on the product sticker and bag label includes two letters which also indicates the colour code of the Contact and therefore the value of the two internal resistors; see table below:

Colour of Contact	Last Two Letters of	Value of Internal Resistors	Suitable Control Panels
Sticker & Bag Label	Product Code		
Red	RD	4k7 / 2k2	ADE, Bosch, Castle, Menvier, Pyronix, Scantronic, Texecom
Green	GN	1k / 1k	Honeywell
Blue	BL	8k2 / 8k2	Guardall
Grey	GY	4k7 / 4k7	Aritech, HKC, Siemens
Purple	PU	6k8 / 4k7	GardTec
Yellow	YL	2k2 / 2k2	Europlex
Orange	OR	5k6 / 5k6	DSC

INSTALLATION

The Contact and Magnet should be fitted with minimum gap between them and ideally no more than about half the total operating gap. See drawings below for typical positioning and orientation. Connect, retaining coloured identification sleeves, where fitted.





CONNECTION

The Contact can be used in the following formats:

- Double pole (No Resistors) Single and double leaf doors Figures 1 & 2 (4S & 6S)
- Fully Supervised Loop Single and double leaf doors All panels except Guardall Figures 3 & 4 (6S only)
- Fully Supervised Loop Single and double leaf doors Guardall panels
 Figures 5 & 6 (6S only)

IMPORTANT

Do not shorten cable before reading the following paragraph.

The contact wires can be identified as follows:

4HD:

- (a) Four solid colours: Black & Red Contact pair, Yellow & Blue Tamper pair.
- (b alternative) Four white cores: 2 x stripped Contact pair, 2 x unstripped Tamper pair.

6HD:

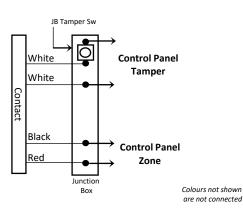
- (a) Six solid colours: Black & Red Contact pair, Yellow & Blue EOL pair, White & Green Tamper pair.
- (b alternative) Six white cores:

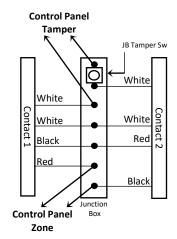
Contact pair - Black & Red sleeves, EOL pair - Yellow & Blue sleeves, Tamper pair - White sleeves.

To shorten the overall cable length where sleeves are fitted, strip the sheath and slide the sleeves down the wires, then cut the cable to the required length, ensuring the coloured sleeves remain on the core wires.

Double Pole Wiring (4S or 6S) - No Resistors

Figure 1: Single Leaf Door Figure 2: Double Leaf Door



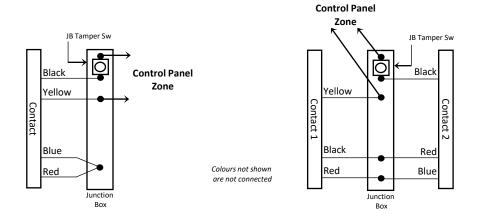




Fully Supervised Loop (6S only) - All panels except Guardall

Figure 3: Single Leaf Door

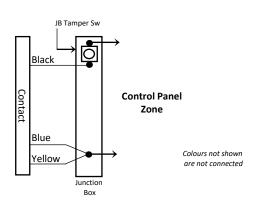
Figure 4: Double Leaf Door

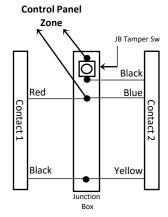


Fully Supervised Loop (6S only) - Guardall Panels

Figure 5: Single Leaf Door

Figure 6: Double Leaf Door







SPECIFICATION

Housing Material White or Brown ABS
Cable 4 or 6 core potted

EN50131-2-6 Grade 2

Environmental Class / IP rating III / IP67
IK Rating IK07
Voltage Rating 100V dc
Power Rating 10VA
Current Rating (Switch) 1A
Current Rating (Carry) 1.5A

Closing Gap (Minimum) 6mm

Contact/Magnet Dimensions (mm) 38(L) x 14(W) x 8.5(D)

Fixing Contact & Magnet each require 2x screws

Temperature Range -25°C to +50°C

Humidity 95% RH non-condensing

.00000.